Junior Certificate School Programme:

Cross Curricular Statements Folder

Published in 2007 Revised Edition 2010

Junior Certificate School Programme Support Service Curriculum Development Unit Captains Road Crumlin Dublin 12

Phone: 01 453 5487 **Fax:** 01 402 0435 **Email:** jcsp@iol.ie

© Junior Certificate School Programme Support Service

The Junior Certificate School Programme Support Service is funded by the Teacher Education Section, Department of Education and Skills and the European Social Fund.

The Junior Certificate School Programme is a National Programme sponsored by the Department of Education and Skills and the National Council for Curriculum and Assessment.

The statements in the Junior Certificate School Programme Student Profile System Handbook have been developed by co-ordinators and teachers involved in the JCSP in collaboration with the Support Service. This contribution is central to the continued development of the Student Profile System.

Layout and Design by: Melt Design Ltd | www.melt.ie









Introduction	vii
The Student Profiling System	viii
Profile Statements & Learning Targets	ix
Selecting Statements	X
Recording Student Progress	xi
Awarding Statements	xii
Cross Curricular Statements	xiii
Rationale for Cross Curricular Approach	xiv
Working with Cross Curricular Statements	XV
Profile Meetings	XV
The Student Profile	XV
Cross Curricular Statements	1
Personal and Social Development	1
Personal Responsibility	3
Punctuality	4
Attendance	5
Working with Others	6
Working Alone	7
Homework	8
Personal Development	9
Positive Communication	10
Relationships: Self Awareness	11
Relationships: Self and Others	12
Growth and Development 1	13
Growth and Development 2	14

Social Competence Social Competence: Reading from Texts Social Competence: Functional Writing Social Competence: Listening Social Competence: Speaking Make A Book Debating	15 16 17 18 19 20 20(a)
Learning for Life Money Management The Business of Living Consumer Studies Health and Nutrition	21 22 23 24 25
Home Studies Home Studies 1 Home Studies 2	27 28 29
Skills Development	1
Study Skills Study Skills 1 Study Skills 2 Study Skills 3 Study Skills 4: Active Learning Study Skills 5: Reading Strategies	3 4 5 6 7 8
Measurement Measurement of Time Measurement of Temperature Measurement of Weight / Capacity Measurement of Length and Distance	9 10 11 12 13
Make and Do Shape and Space Spatial Awareness Drawing and Sketching Crafts and Materials: Construction and Assembly	15 16 17 18 19

Multi Media	21
Photography	22
Video Production	23
Project Work	25
Cross curricular Project	26
Action Project	27
Action Project Report	28
Project Skills: Historical	29
Field Trip	30
Project skills	31
Basic Research and Statistics	32
Information Management	33
Organising and Planning a School Function	34
Application of Skills and Knowledge	1
Health and Cafety	2
Health and Safety	3
Health and Safety	4
Animal Care	5
Animal Care	6
	7
Animal Care: Horse, Pony or Donkey	1
Road Safety	9
Rules of the Road	10
Road Safety	11
noud surety	
Horticulture	13
Horticulture: Basic Cultivation	14
Practical Horticulture	15
Horticulture: Landscaping	16
. To the artainer Edition Coupling	10
Rural Studies	17
Rural Studies	18

Interculturalism	19
Interculturalism: Self and Others	20
Interculturalism: Diversity and Change in modern Ireland	21
JCSP Initiative Related Statements	1
Paired Reading	2
Reading Challenge	3
Word Millionaire	4
Reading Programme	5
Readalong	6
Stars Read	7
Paired Maths: Tutor	8
Paired Maths: Tutee	9
Appendix	1
Comment from for Teachers	2
Sample Student Profile	3

Introduction

Every year a small group of students leave school without qualifications, some of them without attempting any of the State examinations. For many of these young people, their experience of school has been one of failure and alienation.

The Junior Certificate School Programme (JCSP) was introduced by the Department of Education and Skills in September 1996 as an intervention within the Junior Certificate specifically aimed at those students who are potential early school leavers.

The Programme is designed to ensure that these young people can benefit from their time in school and enjoy the experience of improvement and success. It does this by providing a curriculum framework which will assist schools and individual teachers in adopting a student centred approach to education and in providing students with a programme to meet their individual needs.

It sets out to make the experience of school relevant and accessible to those young people who find it difficult to cope with the school system and who would benefit from support in working towards the aims of the Junior Certificate.

The JCSP approach involves:

- analysing students' strengths and weaknesses and taking note of any specific recurring difficulties
- planning programmes of work which both build on students' abilities and address the main obstacles which hinder their progress
- Engaging in dialogue with young people and their parents regarding their needs and their progress in school

In addition to reinforcing the general aims of the Junior Certificate, the JCSP addresses the main obstacles which hinder some young people's success in their second-level school career e.g.

- the lack of certain basic knowledge and skills which are necessary for coping in the second-level school. These include, but are not confined to, competence in literacy and numeracy
- difficulties with social interaction not only with teachers, but with peers. Students who
 have prolonged experience of failure in school often lack self-confidence and have poor
 self-esteem. This can affect their academic performance as well as their social experience
 in school

 the number and variety of subjects and subject teachers in second-level schools, which contrast with the more integrated experience of the primary school.
 The fragmentation of the subject centred curriculum can be especially problematic for some young people at the transfer stage between primary and second-level school

The Junior Certificate School Programme provides schools and teachers with a focus for identifying and addressing these issues before they develop into major problems. It also assists teachers to take appropriate action if these are already causing young people to have difficulties with school.

Students who may be at risk can be identified at an early stage in their school careers. Schools whose staff are experienced in working with young people who have experienced failure during schooling and/or who are under-achieving have noticed that many students who fail or drop out display a combination of the following indicators:

- poor attendance or truancy
- serious difficulties in the primary school
- difficulty with some of the basic skills and knowledge which are necessary for coping with second-level school, for example, reading, writing and numeracy
- signs of being alienated or disaffected and non-co-operative behaviour such as disrupting class or withdrawal from school life
- difficulty in getting along with their peers especially in the case of those who show signs of poor self-esteem

The JCSP Curriculum Strategy

The Junior Certificate School Programme operates within the Junior Certificate curriculum. It follows the curriculum framework set out for the Junior Certificate, which is re-focused to cater for JCSP students.

It is an intervention into the Junior Certificate and not an alternative to it. It helps to make the curriculum accessible and relevant to young people who would benefit from a different approach to the Junior Certificate. All JCSP students follow at least the courses leading to the Foundation Level examinations in English and Mathematics, and a suitable course in Irish. Other subjects are included in their timetable, following consultation between school authorities and parents. Most students follow a Junior Certificate programme very similar to that of their peers.

The JCSP curriculum strategy involves:

- cross-curricular work which helps to locate discrete skills and knowledge in a
 meaningful context, which reinforces learning across subject boundaries and which
 promotes team-work among teachers. It also continues the integrated thematic
 approach of the primary school. Time is provided to schools for teachers to meet
 and plan the cross-curricular activities
- basic skills development relevant to many areas of the curriculum and which are important for managing daily life, both inside and outside school. These include, but are not confined to, literacy and numeracy
- personal and social development which enhances self-esteem and the ability to relate well to other people. All areas of the curriculum have the potential to contribute here

Adoption of this curriculum strategy will influence key aspects of classroom practice and, in particular, will facilitate the use of an extended range of teaching methods.

The content of the courses which JCSP students follow emphasise:

- skills, knowledge and concepts selected from Junior Certificate subject syllabuses,
 which best explore the aptitudes and abilities of these young people
- key skills, knowledge and concepts which are essential for students' progress in all areas
 of the curriculum and which are not always explicitly stated in Junior Certificate subject
 syllabuses. Examples include reading, use and care of tools and equipment, manual dexterity
- personal and social development, addressing issues such as life skills, relationships,
 self-esteem and substance abuse

The Student Profiling System provides a resource which will assist teachers in developing student centred courses along these lines (see separate paragraph on Student Profiling System).

The JCSP promotes teaching methods which are:

- *experiential*, in that the balance of pedagogy inclines more towards activity on the part of the student and less towards demonstration by the teacher
- *interactive*, in that teaching strategies and class work involve a high degree of collaboration where students work together and with the teacher
- purposeful, in that learning tasks are set in contexts which are comprehensible and meaningful to the individual student
- relevant, in that they relate programme content to young people's age and interest level
- systematic and structured, in that specific goals are set, particularly in literacy and numeracy, thus facilitating teaching and assessment

Teachers will be encouraged to identify areas of need and to devise solutions and strategies to cope with these, based on their own professional knowledge and expertise. In particular, it will be useful to affirm and build on the knowledge and skills which students bring to school.

Teachers and schools will be assisted in the design and implementation of the JCSP by two main support structures:

- a Student Profiling System
- an on-going Programme of Professional Development

On completion of the junior cycle, JCSP students, like other junior cycle students, receive a Junior Certificate. In addition, JCSP students, also receive an individualised Student Profile, which outlines the skills, knowledge and achievements that they have attained during the course of the programme.

The Programme is designed to ensure that these young people can benefit from their time in school and enjoy the experience of improvement and success. It does this by providing a curriculum framework which will assist schools and individual teachers in adopting a student centred approach to education and in providing students with a programme to meet their individual needs.

It sets out to make the experience of school relevant and accessible to those young people who find it difficult to cope with the school system and who would benefit from support in working towards the aims of the Junior Certificate.

The Student Profiling System

The JCSP has at its core a system of student profiling that provides students with a record of their achievements. A student profile is an individualised record of the achievements which a student has demonstrated over a period of time. This is in contrast to a mark or grade in an examination which indicates an individual's performance at a single point in time.

Profiling is the process of gathering positive information about what each student has achieved and recording what the student can do. It is a flexible resource, which teachers can use and adapt as appropriate, to their schools, their classes and their individual students. The profiling system consists of a series of statements which provide the basis for the process of curriculum planning, monitoring, recording and feedback. Each statement in the Profile describes a skill, concept or area of knowledge. Essentially, a statement affirms that a student can do something, knows or understands something. Statements are based on the content of Junior Certificate syllabuses but extend the range of knowledge and skills which are set as goals, and which teachers then monitor and assess. This ensures that students can gain credit for a wider range of achievements than those included in the terminal examination.

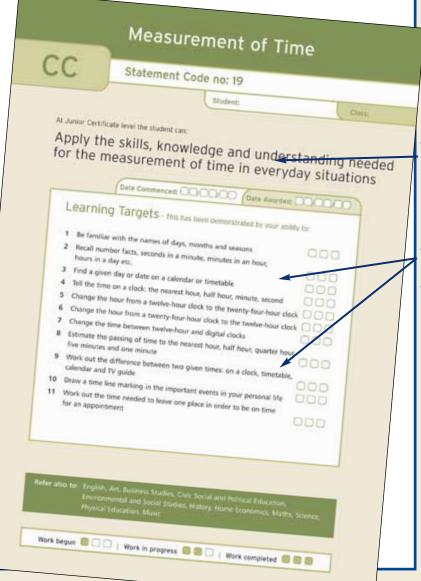
At an early stage in the school year, teachers select those statements which describe the curriculum areas or cross-curricular skills which most relate to students' aptitudes or best address the obstacles preventing their success. Students are aware of these as aims for the term and the year, and understand that all of their class-work and homework, as well as their performance on class tests, will count towards their achieving these statements on their final Junior Certificate School Programme Profile. Teachers of the JCSP meet on a regular basis, at least once each term, to discuss how well their students are progressing towards the final statements.

Achievement is acknowledged and rewarded at each stage of learning. The purpose of profiling is to establish a pattern of success and provide feedback to the students about their learning. As the profile of the student is built up, the student's self-esteem grows. This constant affirmation of his or her progress aims to increases the positive connection that the student has with school. All students, who have been profiled under the JCSP Profile System for a minimum of one school year, will receive an individualised JCSP Student Profile certificate, describing the skills, knowledge and achievements attained by that student, including personal and social skills. They also receive a reference from the school authorities. Awarding and acknowledging student success is an intrinsic part of the Programme.

Profile Statements & Learning Targets

A profiling statement is a general description of a particular area of knowledge, ability or skill. Essentially, a statement affirms that a student knows, understands or can do something e.g. 'The student can carry out a simple research project and display the results appropriately.' Statements can be either subject specific or cross curricular in nature. The subject specific statements reflect many of the aims and objectives of the Junior Certificate prescribed subject syllabi. Cross-curricular statements are not subject specific but are aimed at improving the students' critical key skills and life skills, enhancing social and personal skills, as well as improving non-subject-specific academic competencies.

Each statement is defined or described by a series of learning targets. Learning targets are specific, short-term goals, which lead to the successful completion of a statement. They outline the steps to be followed, and the material that should be covered, if the student is to achieve competence in the more expansive and long-term goal: the statement.



The Statement

The Learning Targets

Learning Targets

Short-term goals or learning targets define each statement in more detail and these optional guidelines provide a useful resource when teachers want to set and monitor work on more specific knowledge and skills, for example, on a weekly or fortnightly basis. Progress on these learning targets is a useful source of on-going feedback to students and their parents. These learning targets do not appear on the final certificate.

Advantages of using learning targets

The learning target format has many advantages:

- subjects and syllabi are broken down into "bite-sized pieces" and easily managed units of work
- the syllabi are made more accessible and meaningful for the students
- students become more aware of their achievements and progress
- success is experienced more frequently by the students
- the learning intention is clearly stated

Selecting Statements

The selection of statements is based on the individual student's needs and abilities. Best practice would suggest that the teacher involves the student in the selection of the set of particular learning targets to be attempted or studied in any subject area. First, establish the abilities and needs of the individual or class group and then set realistic and achievable targets. Take into account the necessity, which may arise, of having to provide the individual student with a good grounding in the basic skills that are essential for progress across the curriculum. Choosing statements, based on the student's needs, will help to make the learning experience more realistic and relevant for the student. It is important that only achievable statements are chosen. Remember, the statements chosen are not additions to or add-ons to the Junior Certificate curriculum; rather, they provide teachers with a process and framework for planning and teaching the prescribed syllabus.

There is no set number of statements a student has to complete. Ideally, at any one time, the total number of statements each student is working on should be small. If these have been achieved or are nearing completion, additional statements can then be selected. It is important that only "achievable" statements should be chosen as completion of the statement is essential if the student is to experience the satisfaction of finishing a piece of work and receiving feedback. Some teachers may select just one statement to work on. A student will be presented with a final Student Profile for having completed just one statement.

Tracking Progress

Every student is given a copy of the statements they are working on, usually placed in a JCSP student folder. These are kept in school and reviewed regularly in class so that the students can keep track of their own progress, using the three-box system to record progress.



Awarding Statements

Any teacher on the JCSP team, who has worked through a statement with a student, can recommend the awarding of that statement to the student. The JCSP team considers this recommendation, at a profile meeting, and collectively makes a decision on the awarding of the statement.

In general, a student can be awarded a statement when he or she has completed at least 80 per cent of the learning targets and has displayed competence in the following four areas:

- frequency almost always carries out the given task: (on 80 % plus of occasions)
- accuracy accurate enough for a given purpose
- independence can carry out the task almost totally independently
- sustainability retains the knowledge or skill for about a month

The following assessment modes can be used to assess the successful attainment of specific learning targets:

- oral assessment
- class work
- continuous assessment
- homework
- recall and retention of material
- completion of assignments
- project work
- end-of- topic tests
- oral revision activities
- group discussions

- standardised attainment tests
- student self-assessment
- peer assessment
- teacher observation

An important element in awarding statements is the teacher's professional judgement.

Team / Profile Meetings

A weekly team meeting should be scheduled for the core group of JCSP teachers. Additionally, one timetabled profile meeting should be arranged in each term. These meetings should be attended by all of the JCSP teaching team and should be chaired by the JCSP Co-ordinator. A minimum of a double period, or the equivalent, will be needed for the profile meeting.

A profile meeting is a meeting of the JCSP teaching team. It is usually organised by the co-ordinator with the objective of updating the learning and performance records for a particular group of students. During the school year, a number of profiling meetings are held (usually around December, February and April). At these meetings, teachers discuss the progress of each student to date and recommend which students have completed sufficient work to be awarded specific statements. A minimum of a double period (80 minutes or the equivalent), is required to discuss the progress of fifteen students in the Programme.

The objective of profile meetings is to update the learning and student record cards for a particular group of students. At these meetings, teachers discuss the progress of each student to date and recommend which students have completed sufficient work to be awarded specific statements.

The Student Profile

A student profile is a positive and individualised record of statements that a student is currently working on or has achieved over a period of time. This profile is compiled throughout Junior Cycle.

Final profiling occurs at the end of 3rd year, just before the Junior Certificate examination takes place. Its purpose is to record, for the last time, the progress made by individual students who are about to sit the Junior Certificate Examination. The team of teachers agree on the total list of statements to be awarded to each student. Subsequent to the Final Profile meeting, the co-ordinator sends the profiling data to the JCSP office on-line (http://jcsp.ie). Here a presentation folder is compiled for each student and includes:

- 1 a certificate of participation
- 2 a list of statements that were successfully completed by that particular student

The presentation folders are returned to the schools where the co-ordinator adds in a reference for each student. The students are then presented with their final JCSP Student Profile at a graduation or award ceremony in their school. This ceremony is usually well attended by staff and parents.

Grouping of Cross Curricular Statements

The Cross-Curricular statements are grouped under four overall headings tracking the educational progress and development of the JCSP student. The headings are as follows:

- A Personal and Social Development
- B Skills Development
- C Application of Skills and Knowledge
- D JCSP Initiatives

It is recommended that the selecting of Cross-Curricular statements should reflect a balance of statements under these headings.

A Personal and Social Development

Personal Responsibility Statement Code No. 1 to 5
Personal Development Statement Code No. 36 to 40

Social Competence Statement Code No. 15 to 18, 50 & 60

Learning for Life Statement Code No. 23 to 26 Home Studies Statement Code No. 45 & 46

B Skills Development

Study Skills

Statement Code No. 1 to 5

Measurement

Statement Code No. 19 to 22

Make and Do

Statement Code No. 27 to 30

Multi Media

Statement Code No. 41 & 42

Project Work

Statement Code No. 6 to 14

C Application of skills and knowledge

Health and Safety

Animal Care

Statement Code No. 33

Statement Code No. 34 & 35

Road Safety

Statement Code No. 48 & 49

Horticulture

Statement Code No. 31, 32 & 58

Rural Studies Statement Code No. 47

Interculturalism Statement Code No. 43 & 44

D JCSP Initiatives

Paired Reading Statement Code No. 51 **Reading Challenge** Statement Code No. 52 Statement Code No. 53 Word Millionaire Statement Code No. 54 **Reading Programme** Statement Code No. 55 Readalong Stars Read Statement Code No. 56 Paired Maths: Tutor Statement Code No. 71 Paired Maths: Tutee Statement Code No. 72



Personal and Social Development

Personal Responsibility

* Punctuality

* Attendance

* Working with others

* Working alone

* Homework

Punctuality



Statement Code no: 1

Student:	Class:
----------	--------

At Junior Certificate level the student can:

Usually or always be on time for school, class periods and other appointments

0 – 1	If the student is never or very rarely good at using the skill	
2 – 3	If the student is occasionally good at using the skill	
4 – 6	If the student is sometimes but not regularly good at using the skill	
7 – 8	If the student is usually good at using the skill	
9 – 10	If the student is constantly good at using the skill	
	Total	





Attendance



Statement Code no: 2

Student:	Class:
----------	--------

At Junior Certificate level the student can:

Attend regularly and is never absent without good reason

	Marks Awa	
0 – 1	If the student is never or very rarely good at using the skill	
2 – 3	If the student is occasionally good at using the skill	
4 – 6	If the student is sometimes but not regularly good at using the skill	
7 – 8	If the student is usually good at using the skill	
9 – 10	If the student is constantly good at using the skill	
	Total	

Working with others

CC

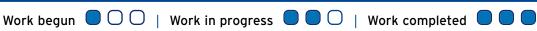
Statement Code no: 3

Student:	Class:
----------	--------

At Junior Certificate level the student can:

Work with others and make a positive contribution to group activities

0 – 1	If the student is never or very rarely good at using the skill	
2 – 3	If the student is occasionally good at using the skill	
4 – 6	If the student is sometimes but not regularly good at using the skill	
7 – 8	If the student is usually good at using the skill	
9 – 10	If the student is constantly good at using the skill	
	Total	



Working alone



Statement Code no: 4

Student:	Class:
----------	--------

At Junior Certificate level the student can:

Carry out appointed tasks without supervision

0 – 1	If the student is never or very rarely good at using the skill	
2 – 3	If the student is occasionally good at using the skill	
4 – 6	If the student is sometimes but not regularly good at using the skill	
7 – 8	If the student is usually good at using the skill	
9 – 10	If the student is constantly good at using the skill	
	Total	

Homework

CC

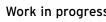
Statement Code no: 5

Student:	Class:
----------	--------

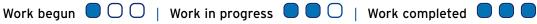
At Junior Certificate level the student can:

Usually or always submit satisfactory work, completed on time

	Date Commenced: OO/OO/OO Date Awarded: OO/	/00/00
	Marks Aw	arded
0 – 1	If the student is never or very rarely good at using the skill	
2 – 3	If the student is occasionally good at using the skill	
4 – 6	If the student is sometimes but not regularly good at using the sk	ill
7 – 8	If the student is usually good at using the skill	
9 – 10	If the student is constantly good at using the skill	
	Total	









Personal Development

- * Positive Communication
- * Relationships: Self Awareness
- * Relationships: Self and Others
 - * Growth and Development 1
 - * Growth and Development 2

Positive Communication

CC

Statement Code no: 36

Student:	Class:

At Junior Certificate level the student can:

Communicate with people in a positive manner and apply these skills to maintain friendships

	Date Commenced: OO/OO/OO Date Awarded: C	00/00/00
Le	earning Targets - This has been demonstrated by your ability	to:
1	Recognise that people speak differently to different people, e.g. peers, teachers, parents and other adults	000
2	Speak in an appropriate and polite manner when speaking to peers, teachers, parents and other adults	000
3	Understand that name-calling and teasing are bullying	000
4	List ways in which name-calling and teasing can be hurtful to oneself and others	000
5	Suggest ways in which words can give positive messages	000
6	List ways in which you yourself would like to be treated	$\circ \circ \circ$
7	Suggest ways of making and keeping friends	$\bigcirc\bigcirc\bigcirc\bigcirc$
8	Identify traits which are/are not desirable in a friendship	$\bigcirc\bigcirc\bigcirc\bigcirc$
9	Identify traits which maintain a good friendship	$\bigcirc\bigcirc\bigcirc\bigcirc$
10	Describe what peer pressure is	$\bigcirc\bigcirc\bigcirc$
11	Give examples of peer pressure and suggest ways of handling it	$\circ\circ\circ$

Refer also to: Civic Social and Political Education, English and Religious Education





Relationships: Self-Awareness

CC

Statement Code no: 37

Student: Class:	
-----------------	--

At Junior Certificate level the student can:

Identify, express and display personal qualities in a positive way showing an awareness of the needs of other people

	Date Commenced: OO/OO/OO Date Awarded: OO	0/00/00
Learning Targets - This has been demonstrated by your ability to:		
1 2	Give an accurate and positive physical description of yourself Identify some of your own aptitudes, skills and qualities	000
3 4	Identify some important personal preferences Use the correct words to describe preferences, opinions and wishes	000
5	Examine ways in which words can hurt yourself and other people, for example name-calling and teasing	000
6	Describe ways of taking care of yourself, for example through diet, hygiene, exercise and rest	000
7	Describe the qualities and actions which you expect to find in a good friend	000
8	Give examples of the kind of behaviour which would stop you making friends with someone	000
9 10	Suggest reasons why people's friendships sometimes change with time Give examples of how words can give a positive message	000

Refer also to: English, Art, Drama, Home Economics, Religious Education, Physical Education, History, Environmental and Social Studies, Geography

Work begun	Work in progress	Work completed	

Relationships: Self and Others

CC

Statement Code no: 38

Student:	Class:
----------	--------

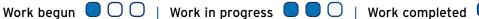
At Junior Certificate level the student can:

Understand and recognise the need for the different codes of behaviour

	Date Commenced: OO/OO/OO Date Awarded: OC	0/00/00
Learning Targets - This has been demonstrated by your ability to:		
1	Give examples of actions and behaviour where you have shown respect towards others	000
2	Suggest ways in which you respect yourself and others	000
3	Give examples of how you behave differently in different situations, for example at home, in school and with friends	000
4	Identify one group to which you belong and explain what it is like	
5	Give reasons for having rules	000
6	Describe some of the rules and codes of behaviour which people in different groups and situations are expected to obey, for example school rules, family rules and the law	000
7	Suggest some of the consequences of both keeping and breaking these codes	000
8	Give examples of good and bad rules and laws, and explain what makes them good or bad	000
9	Give examples of peer pressure and explain what makes it easy or difficult to handle	000
10	Suggest good and bad ways of dealing with conflict situations	000

Refer also to: English, Civic Social and Political Education, History, Physical Education







Growth and Development 1

CC

Statement Code no: 39

Student:	Class:
----------	--------

At Junior Certificate level the student can:

Make informed choices within personal relationships

	Date Commenced: OO/OO/OO Date Awarded: OO	0/00/00
Learning Targets - This has been demonstrated by your ability to:		
1	Give examples of ways in which relationships between the sexes can change during adolescence	000
2	Describe the physical and emotional changes which occur in girls and boys during adolescence	000
3	Know the standard names of the sexual organs and their functions	000
4	Describe the key stages in the cycle of human reproduction including menstruation, fertility cycle, sexual intercourse, conception and birth	000
5 6	Name and describe the symptoms of sexually transmitted diseases Explain how sexually transmitted diseases may be avoided and treated	000
7	Explain how the AIDS virus is transmitted and suggest ways of avoiding infection	000
8	Name and describe the whole range of options available to minimise the risk of unplanned pregnancy	000
9	List the names, addresses and contact numbers of support services including local, national, formal, informal helplines, support groups, school and health board counselling services	000

Note: Parental consent is desirable for Learning Targets 5 to 9

Refer also to: English, Civic Social and Political Education, Religious Education, Science

Growth and Development 2

CC

14

Statement Code no: 40

Student:	Class:
----------	--------

At Junior Certificate level the student can:

Apply the skills needed to clarify values and make lifestyle decisions

	Date Commenced: OO/OO/OO Date Awarded: OO	0/00/00		
Learning Targets - This has been demonstrated by your ability to:				
1	Identify some of the key values which are important in our society, for example respect, freedom and honesty	000		
2	Explain how these values might affect our everyday lives at home and in school Identify which values are personally important	000		
4	Explain how everyday actions and behaviour are linked to one's value system	000		
5	Identify some of the choices which people make in deciding which values are important to them	000		
6 7 8	List the main steps involved in effective decision making Explain the link between decision making and personal responsibility Define the main aspects of self control	000		
9	Give examples of how some people under pressure deal with their problems, for example addiction	000		
10	Suggest ways of handling these responses, for example accessing support services	000		
11	Explain how to access important information, for example through social services, support systems, community and personal networks	000		

Refer also to: English, Civic Social and Political Education, Drama, Physical Education, Religious Education

Social Competence

```
* Reading from Texts
```

* Functional Writing

* Listening

* Speaking

* Make-a-Book Statement

* Debating

Social Competence: Reading from Texts

CC

Statement Code no: 15

Student:	Class:

At Junior Certificate level the student can:

Find general and specific information from a variety of texts

	Date Commenced: OO/OO/OO Date Awarded: OC	0/00/00	
Learning Targets - This has been demonstrated by your ability to:			
1 2	Use a contents page, an index and a dictionary Find specific information in an alphabetical index	000	
3	Find specific information in a timetable, league table, menu or advertisement	000	
4	Find specific information in a piece of text, for example a textbook or newspaper	000	
5	Identify sentences, paragraphs and basic punctuation marks in a continuous piece of text	000	
6	Identify the topic of a short text in a section of a textbook; use texts from different subject areas	000	
7	Give the main point of short texts from a number of different textbooks; use texts from different subject areas	000	
8	Find details which support the main point of a short text; use texts from different subject areas	000	
9	Follow correctly step-by-step instructions for a recipe, experiment or exercise routine	000	

Refer also to: All subjects



Social Competence: Functional Writing

CC

Statement Code no: 16

At Junior Certificate level the student can:

Make appropriate use of written language when dealing with the normal demands of school and everyday life

	Date Commenced: OO/OO/OO Date Awarded: O	00/00/00		
Learning Targets - This has been demonstrated by your ability to:				
1 2	Address envelopes and postcards correctly Write a personal letter to a friend thanking him/her for a gift	000		
3 4	Use basic punctuation, for example, capital letter, full stop, question m Keep a brief written record in note form of important things to do (homework diary, appointments diary, list of tasks)			
5 6	Write a cheque Fill in forms (post office account, driving licence, electoral register, bank lodgement and withdrawal slips etc.)	000		
7	Write a simple letter of enquiry or complaint	000		
8	Take a brief written message for another person, for example a telephone message	000		
9	Write step-by-step instructions of how to perform a familiar task (copy a cassette, make an omelette)	000		
10	Present personal information in correct CV format			

Refer also to: English, Business Studies, Home Economics, Civic Social and Political Education,
Science, Information Technology/Computer Studies, Environmental and Social Studies

Social Competence: Listening

CC

Statement Code no: 17

Student:	Class:
----------	--------

At Junior Certificate level the student can:

Use written or oral language to demonstrate the ability to listen and to retain information accurately

	Date Commenced: OO/OO/OO Date Awarded: OO	0/00/00		
Learning Targets - This has been demonstrated by your ability to:				
1	Summarise a story told by one or more people Follow instructions given by the teacher	000		
3	Identify specific points of information from an exchange between two or more people	000		
4	Identify specific information from a distant source, for example television, speaking train timetable	000		
5 6	Record information accurately from, for example, the TV news Repeat verbal information	000		
7	Repeat verbal information in written form	000		
8	Write an accurate summary of information given in an advertisement on the radio	000		
9	Follow a sequence of instructions given by someone, for example to make an omelette	000		

Refer also to: All subjects. This statement can be accessed by sign language



Social Competence: Speaking

CC

Statement Code no: 18

Student:	Class:
----------	--------

At Junior Certificate level the student can:

Use the spoken word to accurately express opinions and experiences in a social context

	Date Commenced: OO/OO/OO Date Awarded: OC	0/00/00
Le	earning Targets - This has been demonstrated by your ability to	o:
1	Leave a message on a telephone answering machine (minicom)	000
2	Relay instructions and messages accurately	000
3	Explain to one other person how to perform a simple task, for example, boil an egg	000
4	Tell a joke, personal anecdote or story	000
5	Request information over the telephone (minicom)	000
6	Make requests and seek clarification	000
7	Express a preference or point of view	000
8	Describe a personal experience or interest	000
9	Give constructive criticism	000
10	Exchange opinions or views with one or more people	000

Refer also to: All subjects. This statement can be accessed through sign language

Make-a-Book Statement

CC

Statement Code no: 50

Student:	Class:
----------	--------

At Junior Certificate level the student can:

Plan, prepare and Make-a-Book for the Make-a-Book exhibition

	Date Commenced: OO/OO/OO Date Awarded: OC	0/00/00
Learning Targets - This has been demonstrated by your ability to:		
1	Discuss and agree on the topic for the book	000
2	Describe what you will write about the topic*	000
3	Plan and list the tasks to be done on your own or as a member of a group	000
4	Decide what material and equipment you will need to make and display the book at the exhibition	000
5	Decide on what pictures, photographs, diagrams etc. you are going to use for the book	000
6	Complete the first draft	000
7	Discuss changes with teachers and/or other students	000
8	Decide and agree on the edits	000
9	Redraft	000
10	Decide on a title for the book	000
11	Discuss the design of the book cover	000
12	Design and make the cover of the book	000
13	Credit all authors	000
14	Write your bibliography, if needed	000
15	State what you would do differently next time	000
16	Reflect on the experience of taking part	000

* It is optional to use a Junior Certificate School Programme Make-a-Book Writing Frame



Debating



Statement Code no: 60

Student:	Class:
----------	--------

At Junior Certificate level the student can:

Demonstrate understanding of debating and participate in a debate

	Date Commenced: OO/OO/OO Date Awarded: 0	00/00/00
Le	earning Targets - This has been demonstrated by your ability	ty to:
1	Select the topic to be researched in preparation for the debate	000
2	Research the source information on this topic	000
3	Decide the motion to be debated	000
4	Demonstrate an understanding of the roles, terms and language of debating	000
5	Establish ground-rules for the debate	000
6	Prepare an argument (individually or within a group) "for" or "against" the motion	000
7	Make your case / put an argument in front of the class	000
8	Perform a support role within the debate process e.g. chairman, rapporteur, time keeper, etc.	000
9	Write a summary of one point made in the debate that you agree with	000
10	Write a summary of one point made in the debate that you disagree with	000
11	Express in writing some new facts or information that you have learned through the debate	000

Refer also to: All subjects except Physical Education

Learning for Life

- * Money Management
- * The Business of Living
 - * Consumer Studies
 - * Health and Nutrition

Money Management

CC

Statement Code no: 23

Student:	Class:
----------	--------

At Junior Certificate level the student can:

Manage personal and household finances

	Date Commenced: OO/OO/OO Date Awarded:	00/00/00
Le	earning Targets - This has been demonstrated by your abi	lity to:
1	List the main items of household expenditure	000
2	Find the cost of the main items of household expenditure	000
3	List the most important items in personal and household spending	000
4	Plan a household budget for one week, recording income and expend	liture $\bigcirc\bigcirc\bigcirc\bigcirc$
5	Locate a local Credit Union and explain why it is useful	000
6	List other ways of saving including banks, building societies, and An	Post $\bigcirc \bigcirc \bigcirc$
7	Explain what is meant by a lodgement and a withdrawal	000
8	Read and fill in the most important documents needed for managin money: cheques, application forms, lodgements, withdrawals and payment slips	g O O O
9	Carry out correctly calculations needed for managing money	000
10	Using a calculator work out household expenditure of a given house for one week	ehold

Refer also to: English, Business Studies, Civic Social and Political Education, Maths, Home Economics

The Business of Living

CC

Statement Code no: 24

Student:	Class
----------	-------

At Junior Certificate level the student can:

Manage personal finances in the areas of income, expenditure and budgeting

Date Commenced: OO/OO/OO Date Awarded: O	00/00/00
earning Targets - This has been demonstrated by your abilit	y to:
Estimate the income from a part-time job, for example babysitting Work out the income from a part-time job, for example babysitting Read a wage slip picking out income before and after tax List the main household bills Read bills and dockets Match income and expenditure and identify priorities Prepare a personal budget Prepare a household budget Compare your week's expenses with your week's budget plan	
	Estimate the income from a part-time job, for example babysitting Work out the income from a part-time job, for example babysitting Read a wage slip picking out income before and after tax List the main household bills Read bills and dockets Match income and expenditure and identify priorities Prepare a personal budget Prepare a household budget

Refer also to: Civic Social and Political Education, Business Studies, Home Economics, Maths

Consumer Studies

CC

Statement Code no: 25

Student:	Class
----------	-------

At Junior Certificate level the student can:

Use relevant knowledge about consumer rights to make informed consumer choices

	Date Commenced: OO/OO/OO Date Awarded: O	0/00/00
Le	earning Targets - This has been demonstrated by your ability	to:
1	Name the different organisations which work on behalf of consumers	000
2	Explain when you could bring an item back to a shop	000
3	Explain what a guarantee is and how it works	000
4	Describe when a guarantee may be important	000
5	Read accurately labels on packages etc.	000
6	Understand the most important signs and symbols on labels, for example quality marks, date marks and safety symbols	000
7	Choose an advertisement for one product and summarise the information it gives	000
8	Make a clear, reasonable spoken complaint	000
9	Make a clear, reasonable written complaint	$\circ\circ\circ$

Refer also to: English, Art, Business Studies, Civic Social and Political Education, Home Economics, Maths

Health and Nutrition

CC

Statement Code no: 26

Student:	Class:
----------	--------

At Junior Certificate level the student can:

Use relevant knowledge about health and nutrition to make informed lifestyle choices

	Date Commenced: OO/OO/OO Date Awarded: OC	0/00/00
Learning Targets - This has been demonstrated by your ability to:		
1	Describe the most important ways of keeping the body clean	000
2	List some of the benefits of moderate exercise for keeping the body healthy	000
3	Explain how the food we eat contributes to our state of health	000
4	Use correctly the most common vocabulary of health and nutrition	000
5	Give examples of lifestyle choices which affect our health, for example smoking	000
6	Describe the effects of some lifestyle choices, for example smoking and drug use	000
7	Explain what is meant by 'preventative health care'	000
8	Give examples of interesting and beneficial ways to use leisure time	000
9	Give examples of some of the physical and emotional changes of puberty	000
10	List some facilities, information and support services including those found in the school	000

Refer also to: English, Civic Social and Political Education, Home Economics, Physical Education, Religious Education, Science



Home Studies

- * Home Studies 1
- * Home Studies 2

Home Studies 1

CC

28

Statement Code no: 45

Student:	Class:
----------	--------

At Junior Certificate level the student can:

Describe important aspects of home management and carry out some basic home maintenance tasks (1)

	Date Commenced: OO/OO/OO Date Awarded: O	0/00/00
Learning Targets - This has been demonstrated by your ability to:		
1	Locate electricity mains and meter, gas mains and meter, water mains, and explain how to turn off and on all household services	000
2	Read the electricity and gas meters and fill in the meter card	000
3	Change a plug, light bulb or tap washer	000
4	Replace a fuse and/or reset a circuit breaker	000
5	Explain the correct way to store and dispose of household chemicals and medicines	000
6	Describe environmentally friendly methods of waste disposal	000
7	Give examples of unsafe practices in the home and list the associated dangers	000
8	Use household appliances correctly and safely	000
9	Describe the most important household safety procedures relating to security, fire and accident prevention	000
10	Read all important instructions, safety signs and information	000
11	Carry out basic home decorating tasks, for example, painting doors, wall papering	000

Refer also to: English, Art, Environmental and Social Studies, Geography, Home Economics, Materials Technology: Wood, Maths, Materials Technology: Metal, Science, Technical Graphics



Home Studies 2

CC

Statement Code no: 46

Student:	Class:
----------	--------

At Junior Certificate level the student can:

Describe important aspects of home management and carry out some basic home maintenance tasks (2)

	Date Commenced: OO/OO/OO Date Awarded: OC	0/00/00
Le	earning Targets - This has been demonstrated by your ability to	o:
1 2 3 4 5 6 7 8 9 10 11 12 13 14 15 16 17 18 19	Use a washing machine Iron a school shirt Make a list of important phone numbers Use Phone Book and Directory Enquiries Take phone messages Prepare a packed lunch Prepare for a simple meal Shop for a simple meal Cost a simple meal Interpret selection of shopping receipts Perform simple home decorating tasks Baby-sit Perform basic first aid Display a knowledge of safety in the home Programme the video, digital alarm clock etc. Change a light bulb Use a microwave or cooker safely Fix a puncture on a bike Use a bottle bank, can bank, clothes bank	
20 21	Use a payphone or card phone Organise to meet a friend (in town), settle on a meeting place, organise transport to and from (bike, lift, parent, hackney, bus)	000

Refer also to: Science, Environmental and Social Studies, and Civil Social and Political Education

Work begun 🗶 🔾 📗 Work in progress 🗶 🗨 🔘 Work completed 🛑 🗨 🛑
--

Skills Development

```
* Study Skills 1
```

* Study Skills 2

* Study Skills 3

* Study Skills 4: Active Learning

* Study Skills 5: Reading Strategies

CC

Statement Code no: 63

Student:	Class:
Student:	Class

At Junior Certificate level the student can:

Use appropriate skills to support learning

	Date Commenced: 00/00/00 Date Awarded: 0	00/00/00
Learning Targets - This has been demonstrated by your ability to:		
1	Be organised and ready for class e.g. have a pen / copy / textbook	000
2	Use a Keywords notebook to record important words	000
3	Use the spelling strategy - Look, Say, Cover, Write, Check	000
4	Skim a piece of text to find 5 keywords	000
5	Find 5 words in a suitable school dictionary	000
6	Find an item in a simple Table of Contents	000
7	Use a highlighter pen to underline important words	000
8	Use a highlighter pen to underline an important sentence	000
9	Find an item in a simple Index	000
10	Know how to use the KWL stragegy	000
11	Demonstrate the use of 5Ws and a H - Who, What, Where, When,	
	Why & How - for oral planning before writing	000
12	Use a graphic for planning and organising information	000
	e.g. draw a Spidergram	
13	Record your homework in your journal	000
14	Use the JCSP Profile Folder to track your progress in statements	000

Work begun OOO Work in progress OOO Work completed OOO	
--	--

CC

Statement Code no: 64

Student:	Class:

At Junior Certificate level the student can:

Use appropriate study skills, including note taking, to support learning

	Date Commenced: OO/OO/OO Date Awarded: OC	0/00/00		
Learning Targets - This has been demonstrated by your ability to:				
1	Be organised and ready for class	000		
	e.g. have a pen / copy / textbook / Journal			
2	Use a Keywords notebook to record and revise important words	000		
3	Demonstrate the use of 5Ws and a H - Who, What, Where, When,			
	Why & How - in written work	000		
4	Use Post-It notes to summarise 3 points from a lesson / text	000		
5	Use a highlighter pen to mark the main idea in a text	000		
6	Work in pairs / groups to summarise points from a lesson / a passage of text	000		
7	Use a suitable dictionary to find the meaning of words	000		
8	Use new words appropriately in a sentence with the help of a dictionary	000		
9	Record 3 items accurately from the blackboard	000		
10	Find 3 items of information in your notes	000		
11	Store your notes in an appropriate way	000		
12	Use 2 appropriate Graphic Organisers / diagrams -			
	e.g. Venn Diagrams, H Chart	000		
13	Use the JCSP Profile Folder to track your progress in statements	000		

CC

Statement Code no: 65

Student:	Class:

At Junior Certificate level the student can:

Use appropriate study skills, including note taking and revision, to prepare for the Junior Certificate examination

Learning Targets - This has been demonstrated by your ability to:				



Study Skills 4: Active Learning

CC

Statement Code no: 66

Student:	Class:

At Junior Certificate level the student can:

Apply a range of skills necessary to participate effectively in an active learning environment

	Date Commenced: OO/OO/OO Date Awarded: OO	0/00/00		
Learning Targets - This has been demonstrated by your ability to:				
1	Participate in group work activities	000		
2	Engage in paired-work activities	000		
3	Perform the role of mentor / learning partner / "study buddy"	000		
4	Communicate with a pen-pal	000		
5	Engage in the planning and implementation of a project	000		
6	Investigate and analyse the data collected in the project	000		
7	Report back on the findings of the project	000		
8	Participate in the planning and organisiation of a classroom exhibition /			
	display of the project-work	000		
9	Participate in the organisiation of a school event (e.g. open night,			
	Christmas Celebration, school concert, sports day, Numeracy day, Lá Gaeilge etc.)	000		
10	Participate in a class / school debate	000		
11	Participate in the planning, designing, editing and publication			
	of a class / school newsletter	000		
12	Participate in the planning and organisiation of a school trip	000		
13	Participate in cross-curricular activities	000		

Study Skills 5: Reading Strategies

CC

Statement Code no: 67

Student:	Class:

At Junior Certificate level the student can:

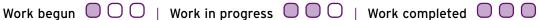
Use appropriate reading strategies to read and comprehend a variety of texts

	Date Commenced: OO/OO/OO Date Awarded: O	00/00/00		
Learning Targets - This has been demonstrated by your ability to:				
1	Use the KWL strategy	000		
2	Preview text to see what you already know about a topic	000		
3	Explain what you already know about a topic	000		
4	Preview text to find and mark unfamiliar / difficult words	000		
5	Scan a piece of text to find and mark 5 keywords, dates, names	000		
6	Find 5 words in a suitable school dictionary	000		
7	Skim a piece of text to get the gist of the information	000		
8	Explain the gist of a piece of text to others in class	000		
9	Identify the main idea of a paragraph from a list provided	000		
10	Use a highlighter pen to mark the main idea in a text	000		
11	Work in pairs / groups to find and mark supporting details in a text	000		
12	Work in pairs / groups to summarise points in a text / lesson	000		
13	Use Post-Its to summarise 3 points from a text / lesson	000		
14	Use a graphic to record and organise information you have read -			
	e.g. draw a Spidergram / H Chart / Mind Map / Concept Map as appropriate	000		











Measurement

* Measurement of Time * Measurement of Temperature * Measurement of Weight / Capacity * Measurement of Length and Distance

Measurement of Time

CC

Statement Code no: 19

Student: Class:

At Junior Certificate level the student can:

Apply the skills, knowledge and understanding needed for the measurement of time in everyday situations

	Date Commenced: OO/OO/OO Date Awarded: OC)/00/00
Le	earning Targets - This has been demonstrated by your ability to	:
1	Be familiar with the names of days, months and seasons	000
2	Recall number facts: seconds in a minute, minutes in an hour, hours in a day etc	000
3	Find a given day or date on a calendar or timetable	000
4	Tell the time on a clock: the nearest hour, half hour, minute, second	000
5	Change the hour from a twelve-hour clock to the twenty-four-hour clock	000
6	Change the hour from a twenty-four-hour clock to the twelve-hour clock	000
7	Change the time between twelve-hour and digital clocks	000
8	Estimate the passing of time to the nearest hour, half hour, quarter hour, five minutes and one minute	000
9	Work out the difference between two given times: on a clock, timetable, calendar and TV guide	000
10	Draw a time line marking in the important events in your personal life	000
11	Work out the time needed to leave one place in order to be on time for an appointment	000

Refer also to: English, Art, Business Studies, Civic Social and Political Education,
Environmental and Social Studies, History, Home Economics, Maths, Science,
Physical Education, Music



Measurement of Temperature

CC

Statement Code no: 20

Student:
Student:

At Junior Certificate level the student can:

Apply the skills, knowledge and understanding needed for the measurement of temperature in everyday situations

Learning Targets - This has been demonstrated by your ability to:				
1	Name the units and terminology of temperature: thermometer, degrees centigrade, Fahrenheit, freezing point, boiling point.	, 000		
2	Identify freezing point and boiling point on a °C/ °F thermometer	000		
3	Calculate degrees above and below freezing point and boiling point	000		
4	Identify normal body temperature on a medical thermometer	000		
5	Understand normal cooking temperatures, for example, gas mark 4, 200 degrees Celsius	000		
6	Relate temperatures to everyday situations	$\bigcirc\bigcirc\bigcirc\bigcirc$		
7	Estimate the indoor and outdoor temperature on a given day	000		
8	Estimate the outdoor temperature on a given month	000		
9	Suggest a temperature range for the different seasons	000		

Refer also to: English, Art, Environmental and Social Studies, Geography, Home Economics, Maths, Science

Work begun \bigcirc	Work begun 🔘 🔾 🔾	Work in progress		Work completed	000
--	------------------	------------------	--	----------------	-----

Measurement of Weight/Capacity

CC

12

Statement Code no: 21

Student:	Class:
----------	--------

At Junior Certificate level the student can:

Apply the skills, knowledge and understanding needed for the measurement of weight/capacity in everyday situations

	Date Commenced: OO/OO/OO Date Awarded: OC	0/00/00		
Learning Targets - This has been demonstrated by your ability to:				
1	Name the units and terminology of weight/capacity: litres, half litres, quarter litres, millilitres, kilograms, grams, milligrams	000		
2	Find the marks for litre, half litre, quarter litre and millilitre on a measuring jug	000		
3	Find the marks for kilograms, grams and milligrams on a weighing scale	000		
4	Give examples of weight and capacity from daily life, for example a litre of milk and a kilo of sugar	000		
5	Use a graduated vessel to work out the capacity of liquids	$\bigcirc\bigcirc\bigcirc\bigcirc$		
6	Use a weighing scales to work out the weight of powders and solids	$\bigcirc\bigcirc\bigcirc\bigcirc$		
7	Use a balance scales to weigh items	000		
8	Estimate amounts using non-standard units, for example a cup, teaspoon and tablespoon	000		

Refer also to:	English, Home Economics,	Maths, Science

Measurement of Length and Distance

CC

Statement Code no: 22

Student:	Class:
----------	--------

At Junior Certificate level the student can:

Apply the skills, knowledge and understanding needed for the measurement of length and distance in everyday situations

	Date Commenced: OO/OO/OO Date Awarded: OC	0/00/00
Le	earning Targets - This has been demonstrated by your ability to):
1	Name the words used in length and distance: kilometres, metres, centimetres, millimetres etc.	000
2	Pick out the units of length and distance on a ruler, metre stick and measuring tape	000
3 4	Use a measuring tape Measure straight lines using a ruler and measuring tape	000
5	Work out the distance between two places on a map using the scale on the map	000
6	Draw lines of different lengths	000
7	Measure a room, for example, bedroom, kitchen using a measuring tape	000
8	Pace out the measurement of different places, for example classrooms, football pitches and bedrooms	000
9	Estimate the length of common objects	000
10	Estimate the distance between two objects	000

Refer also to: English, Art, Environmental and Social Studies, Geography, Home Economics,
Materials Technology: Metal, Materials Technology: Wood, Physical Education,
Science, Technical Graphics

Work begun OOO Work in progress OOO Work completed OOO
--

Make and Do

* Shape and Space * Spatial Awareness * Drawing and Sketching * Crafts and Materials: Construction and Assembly

Shape and Space



Statement Code no: 27

Student: Class:

At Junior Certificate level the student can:

Apply knowledge and understanding of the proportions of common 2D/3D shapes to their work

	Date Commenced: OO/OO/OO Date Awarded: O	0/00/00		
Learning Targets - This has been demonstrated by your ability to:				
1	Name and identify common 2D shapes: rectangle, square, circle, triangle, oval, ellipse, polygon	000		
2	Name and identify common 3D shapes: cone, cylinder, cube, rectangular prism, pyramid, ovoid, sphere, ellipsoid	000		
3	Name and identify right angles, acute angles, obtuse angles, reflex angles, straight angles	000		
4	Name and identify equilateral, isosceles and right-angled triangles	000		
5	Name and identify the centre, circumference, chord, radius and diameter of a circle	000		
6	Explain directional words: clockwise, anti-clockwise, horizontal, vertical, parallel, diagonal	, 000		
7	Measure angles accurately using a protractor	000		
8	Draw angles accurately using a protractor	000		
9	Construct a rectangle using a ruler, set square and compass	000		
10	Construct a triangle using a ruler, compass and protractor	000		
11	Construct a circle with a given radius using a compass	000		
12	Enlarge a shape using a grid	000		

Refer also to: English, Art, Environmental and Social Studies, Geography, Home Economics, Materials Technology: Wood, Maths, Materials Technology: Metal, Technical Graphics, Science

Work begun OO Work in progress OO Work completed OO	Work begun	Work in progress	□ □ Work completed	
---	------------	------------------	----------------------	--

Spatial Awareness

CC

Statement Code no: 28

At Junior Certificate level the student can:

Apply knowledge of direction and space to their work

Date Commenced: 00/00/00 Date Awarded: 0	00/00/00				
Learning Targets - This has been demonstrated by your ability to:					
Read a simple directional compass Using a grid reference, read a location on a grid map Using a simple map or plan, find a given location Draw a simple map or plan to give directions or locate a place Use a directional compass to estimate direction Make simple scale drawings Work out the distance between two places using the key on a map On instruction, walk or move the body or parts of the body in a stated direction On instruction, move objects in a stated direction					
	Read a simple directional compass Using a grid reference, read a location on a grid map Using a simple map or plan, find a given location Draw a simple map or plan to give directions or locate a place Use a directional compass to estimate direction Make simple scale drawings Work out the distance between two places using the key on a map On instruction, walk or move the body or parts of the body in a stated direction				

Refer also to: English, Environmental and Social Studies, Art, Geography, Home Economics, Materials Technology: Wood, Maths, Materials Technology: Metal, Science, Technical Graphics

Work begun 🔘 🔾 📗 Work in progress 🔘 🔘 🔘 Work completed 🔘 🔘 🔘	Work begun 🔘 🔾 🔾	Work in progress		Work completed	
--	------------------	------------------	--	----------------	--

Drawing and Sketching

CC

Statement Code no: 29

Student: Class:

At Junior Certificate level the student can:

Use a range of drawing and sketching techniques to record information and to communicate information graphically

	Date Commenced: OO/OO/OO Date Awarde	ed: 00/00/00
Le	earning Targets - This has been demonstrated by your a	ability to:
1	Handle and use all drawing tools correctly	000
2	Memorise the important words related to drawing materials and techniques	000
3	Produce 2D drawings using common drawing instruments	000
4	Produce 3D drawings using common drawing instruments	000
5	Make a simple scale drawing	000
6	Make neat, accurate, working drawings	000
7	Make sketches from observation	000
8	Make a sketch from imagination	000
9	Produce basic drawings using a computer	000

Refer also to: Art, Environmental and Social Studies, Geography, Home Economics,
Materials Technology: Wood, Materials Technology: Metal, Maths, Science,
Technical Graphics



Craft and Materials: Construction and Assembly

CC

Statement Code no: 30

Student:	Class:
----------	--------

At Junior Certificate level the student can:

Work with a range of craft materials to create and finish a piece of work

	Date Commenced: OO/OO/OO Date Awarded	: 00/00/00
Le	earning Targets - This has been demonstrated by your ab	vility to:
1	Describe some of the properties of different materials	000
2	Give examples of where different materials are used	000
3	Choose the appropriate material	000
4	Cut material safely, using the correct tools	000
5	Shape materials safely using the correct tools	000
6	Produce sketch drawings of pieces of work	000
7	Measure out the materials	000
8	Transfer markings on to pieces of work	000
9	Join and assemble the material using a variety of methods	000
10	Finish off pieces using an appropriate method	000

Refer also to: English, Environmental and Social Studies, Art, Geography, Home Economics,
Materials Technology: Wood, Materials Technology: Metal, Maths, Science,
Technical Graphics

Work begun $lacktriangle$	Work in progress	Work completed	

Multi Media

* Photography
* DVD/Video Production

Photography

CC

Statement Code no: 41

Student:	Class:
----------	--------

At Junior Certificate level the student can:

Apply the knowledge and skills necessary to plan, execute and finish a work in two dimensions

	Date Commenced: OO/OO/OO Date Awarded	: 00/00/00
Le	earning Targets - This has been demonstrated by your ab	ility to:
1	Load memory card and battery correctly	000
2	Identify and name the parts of the camera	000
3	Use a camera to take pictures	000
4	Download photographs from camera to computer	000
5	Recognise and use correctly simple photographic vocabulary	000
6	Frame/set up a photograph	000
7	Explain the importance of sunlight/artificial light in photography	000
8	Be aware of the effects of size of aperture and shutter speed	000
9	Recognise well known images from the history of photography	000
10	Discuss the use of photography in advertising and mass media	000

Refer also to: English, Art, Environmental and Social Studies, Home Economics, Geography,
Materials Technology: Wood, Materials Technology: Metal, Maths, Science,
Technical Graphics



DVD/Video Production

CC

Statement Code no: 42

Student:	Class:
----------	--------

At Junior Certificate level the student can:

Plan, prepare and make a short DVD/video sequence on a topic of choice

	Date Commenced: OO/OO/OO Date Awarded: O	00/00/00
Le	earning Targets - This has been demonstrated by your ability	y to:
1	Decide on a topic for your DVD/video that interests you	000
2	Plan the production – think of location, people involved etc.	000
3	List the equipment you will need and make arrangements to use it	000
4	Plan the script for the DVD/video (if any)	000
5	Make a storyboard or list the shots you will film	000
6	Finalise your arrangements for the DVD/video, e.g. get permission, check room or location, bring in props, clothes etc.	000
7	Plan and prepare the titles for the DVD/video according to choice, e.g. drawings, lettering etc.	000
8	Name the parts of the DVD/video camera and other equipment	000
9	Check all equipment and practise using it	000
10	Shoot the DVD/video	000
11	Arrange to show the DVD/video	000

Refer also to: English, Drama, Music and Art

Project Work

Cross-Curricular Project

CC

Statement Code no: 6

Student:	Class:
----------	--------

At Junior Certificate level the student can:

Plan, prepare and carry out with assistance a project involving different subject areas

	Date Commenced: OO/OO/OO Date Awarded: O	00/00/00
Le	earning Targets - This has been demonstrated by your abilit	y to:
1	Identify a task or idea to work on as part of the group project	000
2	Decide where to look for the information, i.e. teachers, books, photographs, library, diagrams, magazines etc.	000
3	Decide what will be needed to do the task (material, equipment)	000
4	Decide what method will be used to begin the task	000
5	Decide what method will be used to do the task	000
6	Decide what method will be used to end the task	000
7	Carry out your aspect of your project	000
8	Evaluate the project by answering the question 'Did I do what I decide to do?'	ed
9	Identify what problems there were along the way	000
10	State what you would do differently next time	000

See Appendix: Planning a cross-curricular project

Refer also to: Art, Geography, History, Environmental and Social Studies, Civic Social and Political Education, Information Technology/Computer Studies, Science

Action Project



Statement Code no: 7

Student:	Class:

At Junior Certificate level the student can:

Actively participate in the planning, preparation and carrying out of an action project appropriately and responsibly

	Date Commenced: OO/OO/OO Date Awarded: OC	0/00/00
Le	earning Targets - This has been demonstrated by your ability t	·o:
1	Identify an issue you wish to explore	000
2	Discuss the issue in a group and decide what you want to do and how you will go about it	000
3	Give useful suggestions at the planning stage	000
4	Break down and divide up tasks in the class group	000
5	Take responsibility for an aspect of the task	000
6	Make arrangements for carrying out an aspect of the task	000
7	Co-operate and help others in any activities related to the task	000
8	Carry out the task appropriately and responsibly	000
9	Conduct yourself and communicate appropriately for given activities	000
10	Take part in a group discussion evaluating the activity	000

Refer also to: Art, Civic Social and Political Education, ENVI Environmental and Social Studies, English, Information Technology/Computer Studies, Science, History, Geography

Work begun \bigcirc \bigcirc \bigcirc $ $ Work in progress \bigcirc \bigcirc \bigcirc $ $ Work completed \bigcirc \bigcirc \bigcirc	Work begun 🔲 🔘 🔘 W	/ork in progress $\bigcirc\bigcirc\bigcirc$ Wo	/ork completed 🔘 🔘 🔘
---	----------------------	--	----------------------

Action Project Report

CC

Statement Code no: 8

Student:	Class:
----------	--------

At Junior Certificate level the student can:

Present the findings of an action project in which they participated

 e	Date Commenced: OO/OO/OO Date Awarded: OC	
	carring rangees this has been demonstrated by your ability to	o.
1	Identify an issue or topic as a project theme	000
2	Explain the reasons why the action project was chosen	000
3	List the steps needed to complete the project	000
4	Describe and demonstrate activities undertaken in the course of the action project	000
5	Explain clearly any particular task undertaken or initiated by you during the project	000
6	Summarise what you learned during the project	000
7	Present the information gathered	000
8	Describe the action project orally	000
9	Draw personal conclusions from the information gathered during the action project	000

Refer also to: Art, Geography, History, Civic Social and Political Education, Environmental and Social Studies, Information Technology/Computer Studies, Science, English

Project Skills: Historical

CC

Statement Code no: 9

Student:	Class:
----------	--------

At Junior Certificate level the student can:

Research, organise and present a historical project with assistance

	Date Commenced: OO/OO/OO Date Awarded: O	00/00/00
Le	earning Targets - This has been demonstrated by your abilit	y to:
1	Identify and state the aim of the project	000
2	Collect and sort suitable information and material for the project	$\circ \circ \circ$
3	Use a number of ways to collect information: interview, letter, questionnaire, reading	000
4	Understand the content of the project material	000
5	Use suitable illustrations in presenting the project: pictures, graphs, cartoons, photos	000
6	State the results of the project	$\bigcirc\bigcirc\bigcirc\bigcirc$
7	Present the project in a clear, neat and legible manner	000
8	Explain what you learned from the project	000
9	List the sources used in the project	000
10	Display initiative and originality in performing the project	000
11	Draw conclusions from the findings	000

Refer also to: English, History, Art, Geography, Maths

Please note this is the same as the Project Skills statement in the Environmental and Social Studies section of the Subject-Centred statements and obviously cannot be awarded twice

Field Trip



Statement Code no: 10

Student:	Class:
----------	--------

At Junior Certificate level the student can:

Plan, prepare and carry out a field trip as part of a group; carry out allocated tasks, appropriately present their findings and evaluate the experience

	Date Commenced: OO/OO/OO Date Awarded: OC	0/00/00
Le	earning Targets - This has been demonstrated by your ability to	o:
1	Participate in the planning of a field trip	000
2	Locate the destination on a map, plotting the journey (that is, mileage, measurement of distance etc.)	000
3	Study the relevant geographical features of the destination	000
4	Participate in the allocation of tasks	000
5	Take responsibility for carrying out allocated tasks	000
6	Bring correct clothing and appropriate geographical equipment for the activity	000
7	Carry out instruction promptly and follow safety procedures	000
8	Complete the given task to the required standard	000
9	Be co-operative and helpful to others in carrying out the task	000
10	Record findings clearly and legibly and make sure they get back to school	000
11	Back in school, present all findings as appropriate, participating actively in the group activity	000
12	Discuss how the field study went and what changes would be made next time, if appropriate	000

Refer also to: Art, Civic Social and Political Education, Environmental and Social Studies,
English, Geography, History, Science, Information Technology/Computer Studies,
Maths



Project Skills



Statement Code no: 11

At Junior Certificate level the student can:

Organise a project and present/display the result with assistance using medium of choice

	Date Commenced: OO/OO/OO Date Awarded: O	00/00/00
Le	earning Targets - This has been demonstrated by your ability	to:
1	Identify a task, problem or idea as a project theme	000
2	Name different people or places who will provide information on the project theme	000
3	With help, decide how to get the information needed, through teachers, parents, books, observation, questionnaires, interviews, video internet etc.	s,
4	Select a way, or ways, of working on the project theme	$\circ \circ \circ$
5	List the steps to be taken	$\bigcirc\bigcirc\bigcirc\bigcirc$
6	Put the plan into practice	000
7	Present the results using method of choice, that is photographs, computers, models, diagrams, drawings, audio, computers, video, drama, oral	000
8	Decide how well the original task has worked	000

Refer also to: Art, Civic Social and Political Education, English, Environmental and Social Studies, Geography, History, Home Economics, Materials Technology: Wood, Science, Information Technology/Computer Studies

Work begun $\bigcirc\bigcirc\bigcirc$	Work in progress	Work completed	

Basic Research and Statistics

CC

Statement Code no: 12

Student: Class:

At Junior Certificate level the student can:

Carry out a simple research project with assistance and display the results appropriately

	Date Commenced: OO/OO/OO Date Awarded: O	00/00/00
Le	earning Targets - This has been demonstrated by your ability	y to:
1	Identify a personally relevant research project	000
2	Identify sources of information; people, books etc.	000
3	Locate relevant information in texts, diagrams, charts and graphs	000
4	Collect data through questions, interviews, calculations and texts as appropriate	000
5	Construct line graphs, bar charts, pie charts or tally sheets	000
6	Restate information as appropriate using tables, diagrams, maps or tally sheets	000
7	Present information in tables	000
8	Restate the information shown from tables in words	000
9	Sort and classify data with assistance	000
10	Interpret findings and present appropriately through oral, written and/or visual media	000

Refer also to: English, Geography, Environmental and Social Studies, Civic Social and Political Education, Science, Business Studies, Materials Technology: Wood, Information Technology/Computer Studies, Technical Graphics, Religious Education

Work begun $\bigcirc\bigcirc\bigcirc$	Work in progress	000	Work completed	$\bigcirc \bigcirc \bigcirc$

Information Management

CC

Statement Code no: 13

Student:	Class:
----------	--------

At Junior Certificate level the student can:

Use, gather, sequence and interpret information from a wide range of sources with assistance and present this information in different ways

	Date Commenced: OO/OO/OO Date Awarded: OO	0/00/00
Le	earning Targets - This has been demonstrated by your ability to):
1	Identify a personally relevant research topic	000
2	Identify, locate and record information from personal observation, orally transmitted information, radio and artefacts	000
3	Identify, locate and record information from visual sources, including maps, photographs, figures, drawings, television and film	000
4	Identify, locate and record information from primary and secondary written sources, including books, newspapers, articles, pamphlets and computer databases	000
5	Perform appropriate calculations and measurements if necessary	000
6	Transfer data to prose and/or tables or graphs	000
7	Interpret findings, sort and classify according to appropriate criteria, with assistance	000
8	Evaluate information critically, distinguishing between fact and opinion, with assistance	000
9	Recognise bias and different viewpoints	000
10	Carry out a small research project and present the findings orally or in a short written paper	000
11	Describe the stages of the project	000

Refer also to: Art, Business Studies, Civic Social and Political Education, Environmental and Social Studies, Home Economics, Maths, English, Geography, History, Information Technology/Computer Studies, Science

Work begun 🔘 🔾 📗 Work in progress 🔘 🔘 🔘 Work completed 🔘 🔘 🔘	Work begun 🔘 🔾 🔾	Work in progress		Work completed	
--	------------------	------------------	--	----------------	--

Organising and Planning a School Function

CC

Statement Code no: 14

Student:	Class:
----------	--------

At Junior Certificate level the student can:

Work as part of a team in order to plan, prepare and present all aspects of a simple school function

	Date Commenced: OO/OO/OO Date Awarded: O	0/00/00
Learning Targets - This has been demonstrated by your ability to:		
1	Identify an occasion which would require refreshments etc.	000
2	Choose which would be more appropriate for the occasion – a buffet, a sit down meal, light refreshments etc.	000
3	Identify the various tasks involved in planning a function, e.g. posters, budgeting, preparing food, etc.	000
4	Plan carefully the foods to be used for the function	000
5	Follow the basic steps for handling food in a hygienic way to prepare the food for the function	000
6	Prepare and send or give out invitations for the function	000
7	Plan how the function room should be laid out for comfort and ease of access	000
8	Decorate the function room using posters, banners, wall hangings etc. to mark the particular occasion	000
9	Present the food in an attractive manner, e.g. using simple garnishes, folded napkins etc.	000
10	List the duties for the day, choose one and carry it out properly e.g. host/hostess, greeting, thanking people etc.	000
11	Plan and carry out a clean-up operation, leaving the rooms, dishes etc. that you used as they were found	000

Refer also to: Civic Social and Political Education, English, Art, Home Economics

Application of Skills and Knowledge

Health and Safety

* Health and Safety

Health and Safety

CC

Statement Code no: 33

At Junior Certificate level the student can:

Explain the need for a wide variety of safety procedures in the workplace and act on these

	Date Commenced: OO/OO/OO Date Awarded: C	0/00/00
Le	earning Targets - This has been demonstrated by your ability	to:
1	Explain how to use tools and equipment correctly and safely	000
2	Give examples of safe practices in the workplace	000
3	Use all tools and equipment correctly and safely	000
4	Describe how to use electrical equipment correctly and safely	000
5	Use electrical equipment correctly and safely	000
6	Store all tools, materials and equipment safely	000
7	Describe the effects on the body of inhaling or touching chemical substances	000
8	Suggest ways of avoiding these risks	000
9	Describe the effects of chemical substances on the environment	000
10	Suggest ways of minimising these effects	000
11	List the different procedures for self-protection at work, including the use of protective clothing	000

Refer also to: English, Art, Environmental and Social Studies, Home Economics, Geography,
Materials Technology: Wood, Materials Technology: Metal, Science, Maths,
Technical Graphics



Animal Care

* Animal Care

* Animal Care: Horse, Pony or Donkey

Animal Care

CC

Statement Code no: 34

Student:	Class:
----------	--------

At Junior Certificate level the student can:

Take care of and be aware of the needs of an animal of choice

	Date Commenced: OO/OO/OO Date Awarded: OO	0/00/00	
Learning Targets - This has been demonstrated by your ability to:			
1 2	Describe the bedding, shelter and boundary that your animal needs Describe how to feed and care for a young animal	000	
3	Plan the food and water needs of your animal and calculate the cost of keeping it for a month	000	
4	Describe the conditions that the animal needs to be happy, e.g. companionship, routine, exercise etc.	000	
5	Demonstrate or describe the safe handling of your animal, e.g. how to approach, pick up etc.	000	
6	Name some things that can harm or frighten your animal	000	
7	Explain the health problems that your animal can have and say how they should be treated	000	
8	Make a list of the vaccinations your animal needs	000	
9	Be familiar with the life-span and reproductive pattern of your animal	000	
10	Keep a diary, video, photographs etc., to describe your animal	000	
11	Plan and prepare for a visit to a local vet, animal shelter, kennel etc.	000	
12	Describe the kind of training your animal needs	000	
13	Explain the consequences of neglecting animals, e.g. straying horses or farm animals, roaming dogs, wild cats etc.	000	
Optional Learning Target			
14	Demonstrate or describe how to groom your animal and name the equipment needed	000	

Refer also to: Science, Environmental and Social Studies and Civic Social and Political Education



Animal Care: Horse, Pony or Donkey

CC

Statement Code no: 35

Student: Class:	
-----------------	--

At Junior Certificate level the student can:

Relate the history and use the terms associated with horses and understand the important aspects of caring for a horse, pony or donkey

	Date Commenced: OO/OO/OO Date Awarded: OC	0/00/00	
Learning Targets - This has been demonstrated by your ability to:			
1	Name and correctly use grooming equipment such as dandy brush, body brush, curry comb	000	
2	Plan the daily routine for mucking out, feeding and grooming of a horse*	000	
3	Explain how a horse is shod and how hooves are cared for	000	
4	Name the main points of a horse, e.g. shoulder, muzzle, mane, withers, hoof, forelock	000	
5	Demonstrate or describe how to put on basic tackle, e.g. saddle, bridle, head collar	000	
6	Describe the size and type of pasture required for a horse, e.g. free of dangerous plants etc.	000	
7	Explain the Highway Code in relation to horses	000	
8	Locate the local experts in your area, e.g. vet, farrier, animal shelter, club	000	
9	Pick one breed of horse and find out all about it	000	
10	Tell the story of a horse in the past, e.g. Arkle	000	
11	Find out the way that horses have been used in work, transport and sport	000	
Optional Learning Target			
12	Keep a diary, scrapbook, photographs, video of a horse you are interested in	000	

*donkey or pony can be substituted for horse in all learning targets Refer also to: Science, Environmental and Social Studies and Civic Social and Political Education

Work begun O O Work in progress O O Work completed O O
--

Road Safety

* Rules of the Road * Road Safety

Rules of the Road

CC

Statement Code no: 48

Student:	Class:

At Junior Certificate level the student can:

Recognise and demonstrate a reasonable knowledge of the rules of the road

	Date Commenced: OO/OO/OO Date Awarded: OO	0/00/00	
Learning Targets - This has been demonstrated by your ability to:			
1	Understand the purpose and need for a driving licence, tax and insurance for a motor vehicle	ce	
2	Understand and recognise the basic requirements for vehicle safety (make reference to lamps, safety belts, mobile phones etc.)	000	
3	Describe the physical condition that a driver needs to be in to drive a car safely (make reference to stress, alcohol and fatigue)	000	
4	Be familiar with driver hand signals and those of Gardaí	000	
5	Show the ability to recognise and describe most traffic signals and road signs	000	
6	Show a theoretical knowledge of the concepts necessary for good driving practice including roundabouts, reversing, turning, lane discipline and moving off	000	
7	Know the correct procedure for parking a car	000	
8	Have regard for and be aware of the importance of the rights of other road users	000	
9	Know basic procedure in the event of an accident	000	
10	Be familiar with general traffic sign categories and the meaning of the signs within each	000	



Road Safety



Statement Code no: 49

Student:	Class:
----------	--------

At Junior Certificate level the student can:

Recognise and demonstrate good practice in a variety of aspects of road safety

	Date Commenced: OO/OO/OO Date Awarded: O	0/00/00	
Learning Targets - This has been demonstrated by your ability to:			
1	Be aware of and understand the meaning of basic road signs: regulatory, warning and information	000	
2	Understand the meaning of basic road markings	000	
3	Describe the work of the Gardaí, ambulance and fire services in the event of a road traffic accident	000	
4	Describe the chief causes of road accidents, e.g. drink-driving, speed, fatigue etc.	000	
5	List good safety procedures when travelling as an adult and as a child	000	
6	Understand tyre pressure, oil and water levels and good visibility	000	
7	Participate in and show correct procedures for car valeting, e.g. washing, waxing and internal maintenance	000	
8	Participate in a simple local survey on one aspect of road safety, e.g. numbers of drivers using mobile phones as they travel	000	
9	Design a road safety poster for use in national school classes to illustrate one feature of road safety	000	



Horticulture

* Horticulture * Practical Horticulture

* Horticulture: Landscaping

Horticulture: Basic Cultivation

CC

Statement Code no: 31

Student:	Class:
----------	--------

At Junior Certificate level the student can:

Cultivate and care for a variety of flowers, bulbs, vegetables, herbs and other plants

	Date Commenced: OO/OO/OO Date Awarded: OO	0/00/00
Le	earning Targets - This has been demonstrated by your ability t	0:
1	Know the difference between compost and nutrient compost	000
2	Plant a bulb or corm and prepare it correctly for growth	000
3	Recognise and plant seeds in blocks or in the ground	$\bigcirc\bigcirc\bigcirc\bigcirc$
4	Water seeds and plants correctly and regularly using a watering can or other source	
5	Label seeds correctly in trays, pots or plots	000
6	Identify and set up the conditions needed for seeds or bulbs to germinate	000
7	Thin out seedlings carefully	000
8	Move seedlings to trays, pots, into the ground	000
9	Pot on seedlings or plants from a small pot	000
10	Present cut flowers for display	000
11	Recognise and name a number of spring flowers	000

Refer also to: Science and Environmental and Social Studies

Practical Horticulture

CC

Statement Code no: 32

At Junior Certificate level the student can:

Plan and carry out simple horticultural projects that demonstrate a familiarity with varied methods of cultivation

	Date Commenced: OO/OO/OO Date Awarded: OC	0/00/00
Le	earning Targets - This has been demonstrated by your ability to	0:
1 2 3 4 5 6 7 8 9 10	Select and plan flowers or plants for a container, hanging basket etc. Calculate the cost of a planted container Recognise flowers, shrubs or vegetables of different seasons Identify the right time of year to plant selected vegetables and/or flower Name and correctly use gardening tools, e.g. fork, trowel, secateurs Take cuttings from existing plants and cultivate them Recognise one herb and say how it can be used Assemble a herb garden Cost and make a present, e.g. garland, table display, hanging plant etc. Plan and prepare for a visit to a garden centre	

Work begun 🛑 🔘 🔘 Work in progress	Work completed

Refer also to: Science and Environmental and Social Studies

Horticulture: Landscaping

CC

Statement Code no: 58

Student:	Class:
----------	--------

At Junior Certificate level the student can:

Plan the landscaping of an area in the school environment and carry out the practical work required to do this

	Date Commenced: OO/OO/OO Date Awarded: OC)/00/00
Le	earning Targets - This has been demonstrated by your ability to):
1	Select a suitable site which is to be landscaped	000
2	Draw a scale plan of the site to be landscaped using conventional symbols	000
3	Use plant guides, videos, school garden to identify suitable plants and containers for selected area	000
4	Plan a visit to a garden centre to select and purchase materials required	000
5	Draw a landscaping plan	000
6	Carry out the site preparation using the tools and equipment needed in a safe manner	000
7	Landscape the site as shown on your landscaping plan	000
8	Record the work at all stages of progress by means of notes, photographs or video camera	000
9	List three benefits of the project to yourself or to other students in the school	000

Rural Studies

* Rural Studies

Rural Studies

CC

Statement Code no: 47

Student:	Class:
----------	--------

At Junior Certificate level the student can:

Describe important aspects of rural home management and carry out some basic maintenance tasks

	Date Commenced: OO/OO/OO Date Awarded: OC	0/00/00
Learning Targets: - This has been demonstrated by your ability to Select any 10 objectives to work on		
1	Get information about sport clubs, training, youth organisations, for example, martial arts, swimming, water-safety classes, scouts, youth clubs, civil defence	000
2	Find out the law on the age at which you can drive a tractor, in the fields and on the road; and about the use of safety features (indicators. lights, cab etc.)	000
3	Describe the safety aspects of driving a tractor	
4	Select from: be able to start a tractor; use gears and brakes; hitch up a trailer or spinner to PTO shaft; top a field or spread fertiliser; reverse with a trailer hitched up	000
5	Cut and save turf	000
6	Keep the milking parlour, bulk tank, line, cluster and all equipment clean and at the correct temperature	000
7	Wash out tank and parlour between milkings	000
8	Describe the care and feeding of calves (sour, feed, grass)	000
9	Get safety literature from Teagasc and explain basic safety measures about power lines, electricity, slurry tanks, slatted units, slurry pit, silage pit, built-up straw or hay bales	000
10	Know the basic guidelines for using farm equipment safely (electric fence, PTO shaft, handling animals, tractor and trailer)	000
11	Describe how to dispose of farm waste safely, for example dead animals, silage run-off, slurry, overflow tank)	000
12	Handle and administer farm animals (dosing)	000
13	Take care of stock, for example, assist with de-horning, care of hooves/ feet, castration, shearing, docking tails, dagging (cutting of soiled wool before shearing), tagging, marking/branding with raddle or other marking	000

Refer also to: Science, Environmental and Social Studies, Civic Social and Political Education

Interculturalism

* Interculturalism: Self and Others

* Interculturalism: Diversity and Change
in Modern Ireland

Interculturalism: Self and Others

CC

Statement Code no: 43

Student:	Class:
----------	--------

At Junior Certificate level the student can:

Gather and interpret material relating to uniqueness and difference

	Date Commenced: OO/OO/OO Date Awarded: O	0/00/00
Learning Targets - This has been demonstrated by your ability to:		
1	Develop a personal profile (e.g. physical characteristics, address, family, talents, etc.)	000
2	Record and display the variety that exists among the students in your class	ss OOO
3	Draw your family tree	000
4	Identify some of the towns and counties in Ireland	000
5	Indicate some cities and countries on a map of the world	000
6	Draw on a map where your relations live	000
7	Name countries that Irish people emigrated to	000
8	Sketch and display the national flag of other countries	000
9	Find out the official language spoken in these countries	000
10	Discover the range of languages spoken in these countries	000
11	Investigate some world religions	000
12	Examine a variety of national customs (e.g. costumes, music, etc.)	000

Interculturalism: Diversity and Change in Modern Ireland

CC

Statement Code no: 44

Student:	Class:
----------	--------

At Junior Certificate level the student can:

Examine the world influences on Irish culture and society, past and present

	Date Commenced: OO/OO/OO Date Awarded: O	0/00/00		
Learning Targets - This has been demonstrated by your ability to:				
1	Investigate the history of some building styles and architecture to be found in Ireland today (e.g. churches, castles, houses, etc.)	000		
2	Give a pictorial representation of some of these buildings	000		
3	Trace the origin of some place names found in Ireland	000		
4	Describe some changes that have occurred in traditional and contemporary crafts in this country	000		
5	Explore the availability of foods in this country today	000		
6	Name some international dishes available in Ireland today	000		
7	Describe the different cultural festivals which are celebrated in Ireland	000		
8	Find out the countries that are represented in Ireland by ambassadors	000		
9	Describe the positive influences that the ethnic communities have brought to the Irish workforce	000		
10	Explore ways in which different cultures can learn about each other	000		

JCSP Initiatives

```
* Paired Reading
```

* Reading Challenge

* Word Millionaire

* Reading Programme

* Readalong

* Stars Read

* Paired Maths: Tutor

* Paired Maths: Tutee

Paired Reading

CC

Statement Code no: 51

Student:	Class:
----------	--------

At Junior Certificate level the student can:

Participate in a paired reading programme and read with an understanding of a range of reading material

	Date Commenced: 00/00/00 Date Awarded: 00	0/00/00		
Learning Targets - This has been demonstrated by your ability to:				
1	Read at least six books with a tutor	000		
2 3	Attend all the sessions unless with good reason Offer to read independently during the sessions	000		
4	Recount the main points of each book /reading material and give a flavour of what it was about	000		
5	Give three reasons you like each book or dislike each book	000		
6	Give three reasons why you would recommend (or not) the books to somebody else	000		
7	Understand what an author is and give the title and author of three of the books read	000		
8	Understand the work of an illustrator	000		
9	Tell what kind of books/reading material you most like and give two reasons	000		
10	Choose suitable reading material you would like to read	000		



Reading Challenge



Statement Code no: 52

Student:	Class:
----------	--------

At Junior Certificate level the student can:

Participate in a Reading Challenge programme and read with an understanding of a range of reading material

	Date Commenced: OO/OO/OO Date Awarded: C	00/00/00	
Learning Targets - This has been demonstrated by your ability to:			
1	Read the required number of books for the Reading Challenge	000	
2	Recount the main points of each book /reading material and give a flavour of what it was about	000	
3	Give three reasons you like each book or dislike each book	000	
4	Give three reasons why you would recommend (or not) the books to somebody else	000	
5	Write a review of the books read.	000	
6	Understand what an author is and give the title and author of three of the books read	000	
7	Understand the work of an illustrator	000	
8	Tell what kind of books/reading material you most like and give two reasons	000	
9	Choose suitable reading material you would like to read.	000	

Word Millionaire

CC

Statement Code no: 53

Student: Class:

At Junior Certificate level the student can:

Participate in a Word Millionaire reading programme and read with an understanding of a range of reading material

	Date Commenced: OO/OO/OO Date Awarded: C	00/00/00	
Learning Targets - This has been demonstrated by your ability to:			
1	Read the required number of books for the Word Millionaire	000	
2	Recount the main points of each book / reading material and give a flavour of what it was about	000	
3	Give three reasons you like each book or dislike each book	000	
4	Give three reasons why you would recommend (or not) the books to somebody else	000	
5	Write a review of the books read.	000	
6	Understand what an author is and give the title and author of three of the books read	000	
7	Understand the work of an illustrator	000	
8	Tell what kind of books/reading material you most like and give two reasons	000	
9	Choose suitable reading material you would like to read.	000	



Reading Programme



Statement Code no: 54

Student:	Class:
----------	--------

At Junior Certificate level the student can:

Participate in a reading programme and read with an understanding of a range of reading material

	Date Commenced: OO/OO/OO Date Awarded: O	00/00/00	
Learning Targets - This has been demonstrated by your ability to:			
1	Read the required number of books for the programme	000	
2	Offer to read independently during the sessions	000	
3	Recount the main points of each book /reading material and give a flavour of what it was about	000	
4	Give three reasons you like each book or dislike each book	000	
5	Give three reasons why you would recommend (or not) the books to somebody else	000	
6	Write a review of the books read.	000	
7	Understand what an author is and give the title and author of three of the books read	000	
8	Understand the work of an illustrator	000	
9	Tell what kind of books/reading material you most like and give two reasons	000	
10	Choose suitable reading material you would like to read	000	

Readalong



Statement Code no: 55

Student:	Class:
----------	--------

At Junior Certificate level the student can:

Participate in a Readalong programme and read with an understanding of a range of reading material

	Date Commenced: OO/OO/OO Date Awarded: C	00/00/00	
Learning Targets - This has been demonstrated by your ability to:			
1	Use the audio equipment - Disc player, Mp3, Headphones	000	
2	Find your place at the beginning of each session	000	
3	Follow the written text while listening to it	000	
4	Look after the audio equipment and book	000	
5	Put away audio equipment and books after each session	000	
6	Read an appropriate number of audio books with matching text	000	
7	Keep a record of the pages & books read / listened to	000	
8	Recount the main points of each book / reading material and give		
	a flavour of what it is about	000	
9	Give 3 reasons why you like / dislike each book	000	
10	Give 3 reasons why you would recommend or not recommend each book	000	
11	Understand what an author is and give the title and auhtor of 3 books read	000	
12	Understand the work of a reader of audio books	000	
13	Tell what kind of books / reading material you most like and give two reasons	000	
12	Browse the internet and choose suitable reading material		
	you would like to download and read	000	
13	Download an audio book	000	





Stars Read

CC

Statement Code no: 56

Student:	Class:

At Junior Certificate level the student can:

Be awarded the "Stars Read" certified as a result of participation in a range of literacy activities

	Date Commenced: OO/OO/OO Date Awarded: O	0/00/00	
Learning Targets - This has been demonstrated by your ability to:			
1	Participate in 2 JCSP Literacy initiatives (e.g. Readalong, Word Millionaire, Cross-Aged Paired Reading, DEAR, Reading Challenge, Spelling challenge etc.)	000	
2	Read more than 5 books while in junior cycle	000	
3	Recommend a book to a friend	000	
4	Write to a pen pal about a JCSP event you were involoved in	000	
5	Write at least one book review	000	
6	Participate in the planning and construction of an exhibit for the "make a book" exhibition	000	
7	Attend the "make a book" exhibition	000	
8	Join the local library	000	
9	Participate in a school debate	000	
10	Engage in the planning and implementation of a literacy/cross-circullar project	000	
11	Investigate and analyse the data collection in the project	000	
12	Participate in the planning and organisation of a classroom exhibition display of the project work	000	
13	Make a written contribution to the class / school newsletter	000	

Paired Maths: Tutor

CC

Statement Code no: 71

Student:	Class
----------	-------

At Junior Certificate level the student can:

Participate as a tutor in a Paired Maths Programme

	Date Commenced: OO/OO/OO Date Awarded: OC	0/00/00	
Learning Targets - This has been demonstrated by your ability to:			
1	Attend all tutor training sessions (unless there is a good reason for absence)	000	
2	Participate in the planning of a paired maths programme	000	
3	Demonstrate an understanding of the selected maths activities and/or topics	000	
4	Prepare and familiarise yourself with the required support materials and resources	000	
5	Attend all the paired maths tutoring sessions	000	
6	Demonstrate by your actions the importance of patience, encouragement and confidentiality	000	
7	Demonstrate an ability to model problem solving skills	000	
8	Describe three things or skills that the tutee learned	000	
9	List three things that you did that worked well	000	
10	List three things that you would recommend to another tutor	000	

Refer also to: All subjects except Physical Education





Paired Maths: Tutee

CC

Statement Code no: 72

Student:	Class:
----------	--------

At Junior Certificate level the student can:

Participate as a tutee in a Paired Maths Programme

	Date Commenced: OO/OO/OO Date Awarded: OC	0/00/00
Le	earning Targets - This has been demonstrated by your ability to	:
1	Attend all paired maths sessions	000
2	Bring all required materials to the sessions	000
3	Demonstrate an ability and a willingness to participate fully in the programme	000
4	Display an ability to work co-operatively with the tutor	000
5	Be punctual	000
6	Demonstrate a willingness to practise problem-solving skills independently	000
7	Demonstrate by your actions the importance of motivation, patience and concentration	000
8	List three things that you learned by participating in this programme	000
9	Identify three things that the tutor did that helped your learning	000
10	List three things that you would recommend to another tutee	000

Refer also to: All subjects except Physical Education

Appendix

Comment on Statements by Subject Teachers					
Subject:					
Please write down the statement code number you are referring to in your comments					
Statement Code No:					
Comments might include:					
Is the statement suited to the ability of your student?					
Is the wording appropriate?					
Should anything be added or deleted?					
Could you use these in the classroom?					
Could you incorporate them into your teaching programme?					

Sample Student Profile: Pat Clancy

English

Personal Expression: Can use written language to express and reflect on writing

experiences.

Experience of Literature

& Media

Can respond to a range of reading materials and media sources.

Creative Writing Can produce an original piece of creative writing, drawing on

either an external stimulus or on imagination

Irish

Listening & Speaking Can understand and use basic spoken Irish in a variety of

common social situations.

Mathematics

Use of Number Can apply the knowledge and skills necessary to perform

mathematical calculations.

Set, Relations and Charts Can interpret and draw basic statistical charts and sets.

Money Can apply the knowledge and skills needed to manage money

in daily life.

Geography

Physical Geography Can describe how the physical landscape was formed and has

changed over time.

Map skills Can interpret ordnance survey maps and photographs.

Art

Drawing Can use a range of drawing techniques to record and

communicate information visually.

Three-Dimensional Work
Can apply the knowledge and skills necessary to plan and

complete a work in three dimensions.

Physical Education

Games Can take an active part in team activities.

Materials Technology: Wood

Assembly Can work with wood having practised the basic skills

appropriate for assembling finished pieces of basic work.

Theory Can display basic background knowledge of woodwork theory.

Cross Curricular Statements - At Junior Certificate level the student:

Punctuality Is usually or always on time for school, class periods and

other appointments.

Working with Others Works with others and makes a positive contribution to

group activities.

Homework Usually or always submits satisfactory work, completed on time.

Social Competence: Can find general and specific information from a variety of texts

Reading from Texts:

Shape and Space: Can apply knowledge and understanding of the proportions of

common 2D/3D shapes to their work

Rules of the Road: Can recognise and demonstrate a reasonable knowledge of

the rules of the road

Paired Reading: Can participate in a paired reading programme and read with

an understanding of a range of reading material